Fax: +974 444 19578



August 23, 2022

GLOBAL MARKETS

| Indices | Closing_ | Cha | nge | Perforn | nance |
|-------------------------|----------|---------|-------|---------|---------|
| indices | Level | Value | (%) | MTD (%) | YTD (%) |
| Global | | | | | |
| S&P 500 | 4,138.0 | (90.5) | (2.1) | 0.5 | (13.2) |
| Dow Jones Ind. Average | 33,063.6 | (643.1) | (1.9) | 0.8 | (9.0) |
| Nasdaq 100 | 12,890.5 | (352.4) | (2.7) | (0.4) | (21.0) |
| FTSE 100 | 7,533.8 | (16.6) | (0.2) | 1.6 | 2.0 |
| DAX 30 | 13,230.6 | (314.0) | (2.3) | (1.8) | (16.7) |
| CAC 40 | 6,378.7 | (117.1) | (1.8) | (0.9) | (10.8) |
| BIST 100 | 3,062.5 | 42.3 | 1.4 | 15.3 | 64.9 |
| Nikkei | 28,794.5 | (135.8) | (0.5) | 0.8 | (9.2) |
| Hang Seng | 19,657.0 | (116.1) | (0.6) | (1.9) | (15.5) |
| Shanghai Composite | 3,277.8 | 19.7 | 0.6 | (0.1) | (10.5) |
| BSE Sensex | 58,773.9 | (872.3) | (1.5) | 2.6 | 2.4 |
| GCC | | | | | |
| QE Index | 13,801.2 | (165.9) | (1.2) | 4.1 | 20.6 |
| Saudi Arabia (TASI) | 12,560.5 | 6.0 | 0.1 | 2.3 | 11.9 |
| UAE (ADX) | 10,040.6 | (42.5) | (0.4) | 3.1 | 18.8 |
| UAE (DFM) | 3,408.1 | (11.6) | (0.3) | 1.3 | 7.0 |
| Kuwait (KSE) | 7,756.6 | 37.6 | 0.5 | (1.0) | 9.1 |
| Oman (MSM) | 4,617.0 | 11.3 | 0.2 | 0.4 | 11.6 |
| Bahrain (BAX) | 1,899.6 | 1.0 | 0.1 | (0.4) | 5.6 |
| MSCI GCC | 819.2 | (0.9) | (0.1) | 2.2 | 10.7 |
| Dow Jones Islamic | 5,318.2 | (102.3) | (1.9) | 1.2 | (17.6) |
| Commodity | | | | | |
| Brent (USD/bbl) | 96.5 | (0.2) | (0.2) | (3.5) | 24.0 |
| WTI (USD/bbl) | 90.2 | (0.5) | (0.6) | (3.9) | 20.0 |
| Natural Gas (USD/mmBTU) | 9.7 | 0.3 | 3.7 | 16.9 | 159.5 |
| Gold Spot (USD/t oz.) | 1,734.0 | (13.6) | (8.0) | (2.0) | (5.1) |
| Copper (USD/lb) | 3.7 | (0.0) | (0.4) | 3.3 | (17.6) |
| Source: Refinitiv Eikon | | | | | |

QATAR MARKET OVERVIEW

| GCC Fundamentals | P/E (x) | P/B (x) | Dividend Yield (%) | Value Traded (USD mn) |
|-------------------------|------------|------------|-----------------------|--------------------------|
| Qatar All Share | 15.7 | 1.7 | 3.2 | 168.4 |
| DSM 20 | 15.6 | 1.8 | 3.2 | 130.1 |
| Saudi Arabia (TASI) | 19.4 | 2.8 | 2.8 | 1,458.8 |
| UAE (ADX) | 20.8 | 2.8 | 1.9 | 359.4 |
| UAE (DFM) | 9.7 | 1.1 | 3.1 | 5.8 |
| Kuwait (KSE) | 13.1 | 1.7 | 2.7 | 155.3 |
| Oman (MSM) | 12.6 | 0.9 | 4.6 | 6.1 |
| Bahrain (BAX) | 7.1 | 1.0 | 0.0 | 0.4 |
| Source: Refinitiv Eikon | | | | |

| Qatar Trading Activity | Close 1D Change | | Perforn | nance | Vol. | P/E | |
|------------------------|-----------------|-------|---------|---------|---------|----------|------|
| | Price | Value | (%) | YTD (%) | YoY (%) | ('000) | TTM |
| Top Gainers | | | | | | | |
| QAT GER MED DE | 1.9 | 0.1 | 5.5 | (41.8) | (32.2) | 18,788.6 | NA |
| QATAR FUEL CO | 19.1 | 0.4 | 1.9 | 4.5 | 5.2 | 1,888.6 | 18.7 |
| QA NAT CEMENT | 5.2 | 0.0 | 0.4 | 2.0 | 4.1 | 888.2 | 14.1 |
| DLALA' BROKERA | 1.6 | 0.0 | 0.2 | 28.8 | 2.6 | 3,098.0 | 43.3 |
| BALADNA COMPAN | 1.7 | 0.0 | 0.1 | 15.4 | 3.5 | 2,854.3 | 33.3 |
| Top Losers | | | | | | | |
| MANNAI CORP | 12.2 | (1.4) | (9.9) | 157.6 | 208.9 | 2,883.8 | 47.3 |
| DOHA INS CO | 2.3 | (0.2) | (8.3) | 17.7 | 17.0 | 389.4 | 12.2 |
| QATAR NAVIGATI | 12.0 | (0.6) | (5.1) | 57.2 | 60.2 | 12,677.1 | 14.7 |
| AAMAL HOLDING | 1.2 | (0.0) | (2.7) | 8.9 | 17.2 | 354.3 | 22.4 |
| ESTITHMAR HLD | 2.3 | (0.1) | (2.5) | 85.3 | 88.6 | 24,791.9 | 36.2 |

Source: Refinitiv Eikon; Note: Prices are in local currency.

MARKET COMMENTARY

Global

Wall Street ended sharply lower on Monday as investors fretted about a US Federal Reserve gathering later this week in Jackson Hole, Wyoming, that is expected to reinforce a strong commitment by the central bank to stamp out inflation. The DJIA closed down 1.9%, the S&P 500 lost 2.1% and the Nasdaq 100 fell 2.7% as all 11 of the major S&P 500 sectors slid.

Earlier in Europe the benchmark STOXX index for regional shares closed down 1% after Russia's Gazprom said it would halt natural gas supplies to Europe for three days at the end of the month.

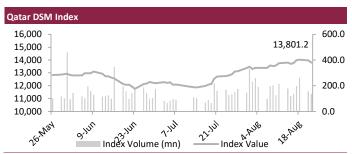
In Asia, Japan's Nikkei closed lower 0.5%, with tech heavyweights leading the decline after Wall Street fell at the end of last week on higher bond yields. China stocks rose, after the country cut its benchmark lending rate and lowered the mortgage reference by a bigger margin to revive an economy hobbled by a property crisis and a resurgence in COVID-19 cases.

GCC

Most major stock markets in the Gulf fell on Monday, concerns that inflation-busting interest-rate hikes in the US and Europe will weaken the global economy. Saudi Arabia's benchmark index reversed early losses to edge 0.1% higher, helped by a 0.9% rise in Al Rajhi Bank. Dubai's index finished 0.3% lower, hit by a 1.2% fall in Emaar Properties. In Abu Dhabi, the index fell 0.4%, with Emirates Telecommunications Group, dropping 1%.

Qatar

The Qatari benchmark index down 1.2%, with most of its stocks in negative territory including Mannai Corporation (-9.9%) and Doha Insurance (-8.3%) were the top losers of the day. Out of the 45 traded stocks, 6 advanced, 36 declined and 3 remained unchanged. Total traded volume in the market was lower than the previous trading session. The Consumer Goods and Services index advanced 0.2%, while Transportation index down by 2.4%.



Source: Refinitiv Eikon

| QE Sector Indices | Closing Level | 1D Change (%) |
|----------------------------|---------------|---------------|
| Banks & Financial Services | 5,845.7 | (1.4) |
| Consumer Goods & Services | 8,976.5 | 0.2 |
| Industrials | 4,933.5 | (0.8) |
| Insurance | 2,622.2 | (1.1) |
| Real Estate | 1,995.7 | (1.0) |
| Telecoms | 1,305.3 | (1.9) |
| Transportation | 4,933.1 | (2.4) |

| Qatar Trading Summary | Buy (%) | Sell (%) |
|-----------------------|---------|----------|
| Qatari Individuals | 36.4 | 45.8 |
| Qatari Institutions | 23.1 | 19.6 |
| Qatari – Total | 59.6 | 65.4 |
| Foreign Individuals | 11.6 | 12.8 |
| Foreign Institutions | 28.9 | 21.8 |
| Foreign – Total | 40.5 | 34.6 |

Source: Qatar Exchange

Tel: +974 4449 5522 Fax: +974 444 19578 **البنك التجاري للخدمات المالية (ذ.م.م.)** ص.ب ٢٣٣٣، الدوحة، قطر هاتف: ٩٧٢٢ ع٩٧٤ + فاكس: ٩٧٧٨ ع٩٤٤ ع٩٧٨+



August 23, 2022

GLOBAL NEWS

- Ford Motor Co announced a total of 3,000 salaried and contract job cuts, primarily in North America and India, as it restructures to compete with Tesla Inc in the development of software-driven electric vehicles. (Source: Reuters)
- According to a non-profit RMI analysis, the US government will spend more than USD 500bn on climate technology and clean energy over the next decade because of three recently enacted laws. The total is based on the Inflation Reduction and CHIPS Acts from this month, as well as the Infrastructure Investment. (Source: Reuters)
- Damage to a pipeline system that transports oil from Kazakhstan through Russia has caused a new disruption in energy supplies for Europe, according to the pipeline operator, adding to concerns about a drop in gas supplies. (Source: Reuters)
- Britain experienced its largest drop in output in more than 300 years because of the COVID-19 pandemic, as well as the largest drop of any major economy. GDP fell by 11% in 2020, more than any previous ONS estimate and the largest drop since 1709. (Source: Reuters)
- The Bank of Japan is expected to lower its economic forecasts in its next quarterly review in October, as slowing global demand and a resurgence of COVID-19 infections harm exports and consumption. (Source: Reuters)
- According to Japanese government sources, the first in-person ministerial meeting of the Indo-Pacific Economic Framework, which includes Japan and the US, is scheduled for early next month in Los Angeles. (Source: Mainichi)
- China lowered its benchmark lending rate and mortgage reference rate by a larger margin, adding to last week's easing measures as Beijing ramps up efforts to revive an economy hampered by a property crisis and a resurgence of COVID-19 cases. (Source: Reuters)
- More efforts must be made to promote the healthy development of the non-public sector and to fully exploit the dynamic role of private entrepreneurs so that they will dare to make breakthroughs, China's top leadership has stated at recent high-level conferences. (Source: China Daily)
- The number of foreign visitors to Turkiye increased by 128% in the January-July period this year compared to the first 7M period of the previous year, according to official data Monday. With this increase, tourist arrivals have reached 23.3mn, the data by the Culture and Tourism Ministry showed. (Source Daily Sabah)

GCC NEWS

- Non-oil foreign trade in the UAE increased by 17% in the H1-22 to AED 1.58tn (USD 430bn). UAE economic growth is progressive and solid, trade environment is unparalleled, infrastructure is unparalleled, and economic approach is consistent, fair, and open to all, UAE Prime Minister and Dubai Ruler said. (Source: Zawya)
- In July, OPEC+ produced 2.9mn bpd less than its target, as sanctions on some members and low investment by others hampered its ability to increase output. Production targets were met 546% of the time in July, compared to 320% in June, when the supply gap was 2.84mn bpd. (Source: Reuters)
- According to the most recent economic data, UAE investments in Egypt increased by 169.1% during the H1 of the fiscal year 2021-2022. The value increased to USD 1.9bn from USD 712.6mn during the same H1 period of the fiscal year 2020-2021. (Source: Arab News)
- Nakheel, a Dubai-based real estate developer, announced the release of a new master plan for the Dubai Islands (formerly known as Deira Islands) project, which aims to reshape waterfront concepts and

- lifestyles. The project would include five islands totaling 17 sq km in size. (Source: Zawya)
- Arabian Pipes Co.'s stock fell after the company reported that its losses increased by 46% despite a wave of contract awards, due to a drop in sales in the H1-22. The pipe maker's stock fell 0.13% to SAR 39.55. The company's net losses widened to SAR 18mn (USD 5mn) during the H1-22. (Source: Arab News)
- Gulf firm that buys now and pays later Tamara announced a 2nd round of funding of USD 100mn from investors including Sanabil Investments, which is owned by Saudi Arabia's sovereign wealth fund PIF. The Saudi-based startup will use the series 'B' funding to expand into new markets and introduce new services and products. (Source: Reuters)
- ▶ SPARK Energy in Saudi Arabia has confirmed a new deal for the development of a multimillion-dollar manufacturing site that will produce corrosion protection tapes and oil and gas equipment. It has just signed an agreement with MASO&G, an oil and gas services provider. Receive a SAR 40mn (USD 10.6mn) investment as part of the agreement. (Source: Zawya)
- Sumou Real Estate Co. has agreed to build residential units for SAR 540mn (USD 144mn) with National Housing Co. In a bourse filing, the company stated that it will build up to 507 villas for Al-Samiya, a residential project in Al-Madinah. (Source: Arab News)
- Bank Muscat and Savills Oman, the world's leading global real estate advisor, have signed an agreement to extend to the company Bank Muscat's cutting-edge digital solutions of Corporate Online Banking and Remote Deposit Capture. (Source: Times of Oman)
- Oman's total oil production in the first 7M-22 increased by more than 10% to 223.17mn barrels, up from 202.78mn barrels in the same period of 2021. The sultanate's daily average oil production remained above 1mn bpd during the first 7M-22, up by 10.1% from the daily average output. (Source: Muscat Daily)
- In July 2022, the value of Bahrain's exports of national origin increased by 29% to BHD 421mn (USD 1.17bn). In the same month the previous year, it was BHD 327mn, according to the Information and eGovernment Authority's trade report. (Source: Trade Arabia)
- Agility, a Kuwait-based logistics company, will invest capital and resources in Menzies, a UK-based logistics company, to make it bigger and better than Global Integrated Logistics, which it sold last year. Menzies, which was previously listed on the London Stock Exchange, was acquired by Agility earlier this month. (Source: Zawya)

QATAR NEWS

- In Qatar, a new generation of entrepreneurs is emerging, and they are looking beyond profit generation. These social entrepreneurs are driven to develop and fund solutions to community-based problems as well as implement new applications. (Source: The Peninsula)
- According to Qatar International Islamic Bank, the projects carried out in preparation for the FIFA World Cup Qatar 2022 increased the competitiveness of the Qatari economy and expanded opportunities in the banking sector. (Source: The Peninsula)
- The results of the Semi-Annual Review of emerging market indices were announced by FTSE Russell, which included the inclusion of a new Qatari company listed on the Qatar Stock Exchange and the reclassification of another company in these indices. (Source: The Peninsula)
- TotalEnergies has chosen Qatar Petrochemical Company to receive its Joint Venture Operational Excellence Award for 2021 in the MENA regions, in recognition of its exceptional operational performance. (Source: The Peninsula)

البنك التجاري للخدمات المالية (ذ.م.م.) ص.ب ٢٣٣٣، الدوحة، قطر هاتف: ٩٧١٢ ع٩٧٤ ع٩٧٠ فاكس: ٩٧٧٨ ع٩٧٤ ع٩٧٨



August 23, 2022

FX RATES

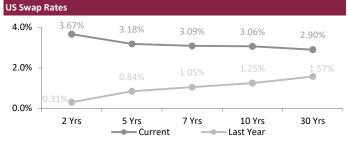
| Currencies | Value | Currencies | Value |
|------------|----------|------------|--------|
| EUR/USD | 0.9971 | USD/QAR | 3.6749 |
| USD/JPY | 137.4700 | EUR/QAR | 3.6642 |
| GBP/USD | 1.1795 | JPY/QAR | 0.0267 |
| USD/CHF | 0.9644 | GBP/QAR | 4.3345 |
| USD/CAD | 1.3057 | CHF/QAR | 3.8106 |
| AUD/USD | 0.6875 | CAD/QAR | 2.8145 |
| NZD/USD | 0.6166 | AUD/QAR | 2.5265 |
| USD/INR | 79.3500 | INR/QAR | 0.0463 |
| USD/TRY | 18.0480 | TRY/QAR | 0.2036 |
| USD/ZAR | 16.9861 | ZAR/QAR | 0.2163 |
| USD/BRL | 5.1574 | BRL/QAR | 0.7125 |

INTERBANK OFFERING & US SWAP RATES

| Duration | Overnight | 1 Week | 1 Month | 3 Month | 1 Year |
|----------|-----------|--------|---------|---------|--------|
| LIBOR | 2.32 | 0.08 | 2.39 | 2.96 | 4.02 |
| EURIBOR | (0.65) | (0.07) | 0.03 | 0.43 | 1.26 |
| QAIBOR | 2.25 | 2.25 | 2.35 | 2.45 | 2.75 |
| SAIBOR | 2.65 | 2.48 | 2.50 | 2.95 | 3.91 |
| EIBOR | 2.29 | 2.38 | 2.51 | 2.87 | 3.58 |
| BMIBOR | 3.08 | 3.32 | 4.03 | 4.13 | 5.09 |
| KIBOR | 1.50 | 1.94 | 2.25 | 2.56 | 3.19 |

Source: Refinitiv Eikon

Source: Refinitiv Eikon



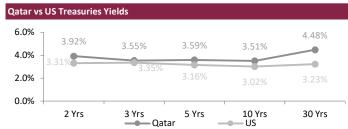
Source: Refinitiv Eikon

FX Commentary

The USD surged as the central bank efforts to tame rising consumer prices with inflation-busting interest-rate hikes will weaken the global economy and lead to a recession. The US Dollar index rose 0.8% to a more than five-week high of 108.981.

The EUR/USD traded down 1% at 0.9941, as three-day halt to European gas supplies via the Nord Stream 1 pipeline at the end of this month. The GBP/USD also down 0.5% at 1.1765 as surging energy costs and a summer of strikes highlighted the UK cost of living crisis and intensified fears of further economic slowdown. The USD/JPY traded up 0.3% at 137.47. The USD/CNY up 0.5% at 6.8476 as PBOC Has Scope to Cut Rates by Up to 50 BPS. The USD/CAD traded up 0.4% at 1.3057. The risk-sensitive AUD/USD down 0.03% at 0.6875 and the NZD/USD went down 0.1% at 0.6166.

SOVEREIGN YIELD CURVES & CDS SPREAD



Source: Refinitiv Eikon, Investing.com

| 5 Years CDS | Spread | 6M Change |
|-------------|----------|-----------|
| US | 19.0 | 7.3 |
| UK | 15.0 | 4.5 |
| Germany | 15.0 | 4.8 |
| France | 25.0 | 4.0 |
| Italy | 149.4 | 47.9 |
| Greece | 168.7 | 36.7 |
| Russia | 12,840.2 | 12,434.8 |
| Japan | 22.1 | 4.7 |

| 5 Years CDS | Spread 6N | l Change |
|--------------|-----------|----------|
| Turkey | 784.8 | 235.8 |
| Brazil | 261.9 | 35.1 |
| Egypt | 1,026.8 | 503.1 |
| Abu Dhabi | 49.1 | (4.3) |
| Bahrain | 273.3 | (23.1) |
| Dubai | 119.9 | 27.8 |
| Qatar | 50.1 | (3.3) |
| Saudi Arabia | 53.1 | (2.3) |

Source: Refinitiv Eikon, worldgovernmentbonds.com

ECONOMIC CALENDAR

| Time | Country | Event | Period | Survey | Prior |
|-------|-----------|---------------------------|--------|--------|-------|
| 12:45 | France | S&P Global Mfg Flash PMI | Aug | 48.9 | 49.5 |
| 12:45 | France | S&P Global Serv Flash PMI | Aug | 52.5 | 53.2 |
| 12:45 | France | S&P Global Comp Flash PMI | Aug | 50.8 | 51.7 |
| 13:00 | Germany | S&P Global Mfg Flash PMI | Aug | 48.3 | 49.3 |
| 13:00 | Germany | S&P GLBL SVC Flash PMI | Aug | 49.0 | 49.7 |
| 13:00 | Germany | S&P Global Comp Flash PMI | Aug | 47.4 | 48.1 |
| 13:30 | Euro Zone | S&P Global Mfg Flash PMI | Aug | 49.0 | 49.8 |
| 13:30 | Euro Zone | S&P Global Serv Flash PMI | Aug | 50.5 | 51.2 |

Source: Refinitiv Eikon

GCC COMPANY RESULTS

| Company Name | Revenues (mn) | YoY (%) | QoQ (%) | Net Profit (mn) | YoY (%) | QoQ (%) |
|--------------------------------|---------------|---------|---------|-----------------|---------|---------|
| Saudi Electricity Company SJSC | 19402.0 | 2.5 | 43.4 | NA | NA | NA |
| Saudi Pharmaceutical Ind | 310.6 | -4.9 | -31.2 | NA | NA | NA |
| Jabal Omar Development Co | 281.7 | 264.4 | 156.9 | NA | NA | NA |

Source: Refinitiv Eikon; Note: All figures are in local currency

البنك التجاري للخدمات المالية (ذ.م.م.) ص.ب ۱۳۲۳، الدوحة، قطر هاتف: ۹۷۲۲ ۹۷۲ ۹۷۲+ فاکس: ۹۷۲۲ ۱۹۵۲ ۹۷۲+



August 23, 2022

QSE MAIN FINANCIAL INDICATORS (as on 22nd August 2022)

| | Dividend Yield | P/B Ratio | P/E Ratio | EPS | BV/Share | Stock Price | |
|----------------------------|----------------|-----------|-----------|-------|----------|-------------|----------------------------|
| Company | (%) | (x) | (x) | (QR) | (QR) | (QR) | Company |
| QNB | 2.50 | 2.00 | 16.32 | 1.32 | 10.71 | 22.00 | QNB |
| Qatar Islamic Bank | 2.15 | 2.50 | 17.62 | 1.42 | 10.47 | 26.69 | المصرف |
| Comm. Bank of Qatar | 2.13 | 1.25 | 14.16 | 0.50 | 5.95 | 7.51 | التجاري |
| Doha Bank | 3.00 | 0.56 | 10.27 | 0.23 | 4.60 | 2.50 | بنك الدوحة |
| Ahli Bank | 3.48 | 1.38 | 14.79 | 0.27 | 2.89 | 4.11 | الاهلي |
| Intl. Islamic Bank | 3.05 | 2.17 | 20.19 | 0.59 | 5.75 | 12.30 | الدولي |
| Rayan | 3.62 | 1.83 | 23.51 | 0.22 | 3.20 | 4.70 | الريان |
| Qatar First Bank (QFC) | 0.00 | 1.45 | 7.38 | 0.20 | 0.72 | 1.39 | الأول QFC |
| National Leasing | 0.00 | 0.70 | 1156.25 | -0.04 | 1.35 | 0.93 | الاجارة |
| Dlala | 0.00 | 1.99 | 43.28 | 0.07 | 1.74 | 1.59 | دلالة |
| Qatar Oman | 1.27 | 0.89 | 149.24 | 0.02 | 0.93 | 0.79 | قطروعمان |
| Inma | 0.79 | 2.40 | 36.10 | 0.11 | 2.57 | 6.36 | إنماء |
| Banks & Financial Services | 2.53 | 1.86 | 17.23 | 0.72 | 4.93 | | البنوك والخدمات المالية |
| Zad Holding Company | 3.48 | 3.55 | 26.80 | 0.69 | 5.60 | 17.80 | زاد |
| Qatar German Co. Med | 0.00 | 6.26 | 160.21 | 0.01 | 0.28 | 1.85 | الطبية |
| Salam International | 0.00 | 0.67 | 21.08 | 0.05 | 1.36 | 0.93 | السلام |
| Medicare | 3.38 | 2.07 | 25.13 | 0.28 | 3.66 | 7.40 | الرعاية |
| Cinema | 1.74 | 1.58 | 87.24 | 0.03 | 2.24 | 3.45 | االسينما |
| Qatar Fuel | 3.98 | 2.15 | 18.72 | 0.98 | 9.09 | 19.10 | قطر للوقود |
| Widam | 0.00 | 2.07 | 0.00 | -0.37 | 1.54 | 3.16 | ودام |
| Mannai Corp. | 2.45 | 2.67 | 47.27 | 0.61 | 4.81 | 12.23 | مجمع المناعي |
| Al Meera | 4.99 | 2.43 | 19.44 | 0.98 | 7.75 | 18.02 | الميرة |
| Baladna | 3.18 | 1.43 | 33.34 | 0.07 | 1.19 | 1.67 | بلدنا |
| Consumer Goods & Services | 3.74 | 1.99 | 21.14 | 0.34 | 3.50 | | الخدمات والسلع الاستهلاكية |
| Ind. Manf. Co. | 3.39 | 0.97 | 10.11 | 0.29 | 3.57 | 3.54 | التحويلية |
| National Cement Co. | 5.77 | 1.14 | 14.07 | 0.34 | 4.67 | 5.20 | الاسمنت |
| Industries Qatar | 5.56 | 2.80 | 10.90 | 1.34 | 6.53 | 17.99 | صناعات قطر |
| The Investors | 0.00 | 1.79 | 36.17 | 0.03 | 0.92 | 2.28 | المستثمرين |
| Electricity & Water | 4.02 | 1.64 | 16.00 | 1.33 | 10.74 | 19.90 | كهرياء وماء |
| Aamal | 4.24 | 0.97 | 22.40 | 0.05 | 1.25 | 1.18 | أعمال |
| Gulf International | 0.00 | 1.16 | 17.85 | 0.03 | 1.75 | 2.14 | الخليج الدولية |
| Mesaieed | 4.23 | 1.96 | 16.43 | 0.15 | 1.36 | 2.60 | مسيعيد |
| Investment Holding | 0.00 | 1.79 | 36.17 | 0.03 | 0.92 | 2.28 | استثمار القابضة |
| QAMCO | 4.17 | 1.64 | 9.26 | 0.15 | 1.14 | 1.92 | قامكو |
| Industrials | 4.69 | 2.09 | 12.45 | 0.37 | 2.63 | | الصناعات |
| Qatar Insurance | 4.26 | 0.75 | 13.02 | 0.16 | 3.40 | 2.35 | قطر |
| Doha Insurance | 5.31 | 0.96 | 12.17 | 0.15 | 2.38 | 2.26 | الدوحة |
| General Insurance | 0.00 | 0.33 | 23.65 | 0.11 | 5.86 | 1.92 | العامة |
| Alkhaleej Takaful | 2.19 | 1.61 | 21.80 | 0.16 | 2.07 | 3.42 | الخليج التكافلي |
| Islamic Insurance | 4.49 | 3.21 | 13.38 | 0.57 | 2.83 | 8.90 | الاسلامية |
| QLM | 4.07 | 3.55 | 19.96 | 0.30 | 1.77 | 5.40 | کيو إل إم |
| Insurance | 3.71 | 0.75 | 14.58 | 0.20 | 3.02 | | التأمين |
| United Dev. Company | 3.58 | 0.50 | 15.20 | 0.09 | 3.11 | 1.54 | المتحدة للتنمية |
| Barwa | 4.66 | 0.70 | 13.06 | 0.29 | 5.36 | 3.75 | ۔ بروة |
| Ezdan Holding | 0.00 | 1.17 | 254.74 | 0.00 | 1.22 | 1.45 | .رو إزدان القابضة |
| Mazaya | 0.00 | 1.06 | 0.00 | -0.21 | 0.85 | 0.92 | مزایا |
| Real Estate | 3.39 | 0.66 | 16.24 | 0.04 | 1.86 | | العقارات |
| Ooredoo | 3.37 | 1.20 | 11.50 | 0.01 | 6.63 | 8.90 | Ooredoo |
| Vodafone Qatar | 3.57 | 1.56 | 17.34 | 0.08 | 1.09 | 1.68 | فودافون قطر |
| Telecoms | 3.36 | 1.42 | 12.87 | 0.19 | 3.47 | | الاتصالات |
| Qatar Navigation | 2.50 | 0.87 | 14.71 | 0.64 | 12.96 | 12.01 | الملاحة |
| Gulf warehousing Co | 2.06 | 1.35 | 12.31 | 0.38 | 3.53 | 4.86 | مخازن |
| Nakilat | 3.00 | 2.21 | 15.31 | 0.24 | 1.58 | 4.00 | ناقلات |
| Transportation | 2.66 | 1.42 | 15.22 | 0.32 | 3.52 | 4.00 | النقل |
| Market | 2.73 | 2.17 | 18.77 | 0.31 | 2.71 | | , , , |
| a.ricc | 2.73 | | | 0.31 | 2.71 | | |

Source: Refinitiv Eikon; Note: The above-mentioned indicators were calculated according to the latest reliable financial data.

DISCLAIMER

It is understood that any opinions expressed by Commercial Bank Financial Services or its affiliates as to the commentary, market information, and future direction of prices of specific securities reflects the views of the individual analyst who issued them, and not necessarily represent the views of Commercial Bank Financial Services or its affiliates in any way. In no event shall CBFS or its affiliates have any liability for any direct or indirect losses incurred in connection with any decision made, action or inaction taken by any party in reliance upon the information provided in this materials or for any delays, inaccuracies, errors in, or omissions of the said information.



Contact: Commercial Bank Financial Services Dealing Room +974 - 44495050 www.cbfin.qa